

TABLE OF CONTENTS

ABOUT US		RADEX LOFT	
ABOUT THE COMPANY	2	LOFT I	16
7.0001 THE COMPANY		LOFT II	
		LOFT X	
		LOFT Z	
RADEX DIY		LOFT XI	
EKO	4	LOFT XX	
ETNA		LOFT OX	
GENEWA	8		
		ACCESSORIES LOFT]
RADEX CLASSIC		REA SLIDING SYSTEM	62
NORMANDIA	10	LUNA SLIDING SYSTEM	
BERGEN	12	IZYDA SLIDING SYSTEM	64
CZAPLA	14	TEMIDA SLIDING SYSTEM	65
IŁAWA	16	ADDITIONAL ACCESSORIES	66
LIZBONA	18		
LONDYN	20		
LUGANO	22	DOOD EDAMES	
VERONA	24	DOOR FRAMES	
		FIXED KNOTTED	72
		FIXED KNOTLESS	73
RADEX FOG		ADJUSTABLE KNOTTED	74
		ADJUSTABLE KNOTLESS	75
ISTRIA	26	ADJUSTABLE KNOTTED DECORATIVE	76
MANHATTAN	28	STRIPS AND QUARTER ROUNDS	77
TRYPLET	30	POSSIBLE FINISHING	78
TURYN	32		
		ACCESSORIES RAD	EV
RADEX PREMIUM			
MARBELLA	24	WALL SYSTEMUNDERCUTS, VENTILATION TUBES AND LOCKS	
MALAGA		WOODEN DOORS DIMENSION	
MILANO		WOODEN DOOKS DIIVIENSION	85
NEFRYT			
INEFR.1	4U		


RADEX®

ABOUT THE COMPANY

We are one of the leading manufacturers of wooden doors, frames and attic stairs. The company was established in 1986 in Iława, a picturesquely located town in the Warmińsko-Mazurskie Voivodeship. Thanks to efficient management and constant investments, RADEX has quickly become an important producer of doors and attic stairs on the European market. Our company is a dynamically developing company in its sector. You will find our products in the largest retail chains in Poland and many European countries.







ECO DOOR.6S.80P, ROUGH

ECO DOOR.1S.80P, ROUGH

EKO - pine



ECO DOOR.PN.80P, ROUGH

PRODUCT SPECIFICATION

DOOR STRUCTURE

Frame and panel of the door made of glued Scandinavian pine.

STANDARD EQUIPMENT

- + Door with rebate
- + Not glazed door
- + Hinges in silver color
- + Locks:
- full door: insert lock
- Door 1 glass: bathroom lock
- door 6 glasses: simple lock

FRAMES, MASKING STRIPS AND ACCESSORIES*

- + Adjustable knotted frame (simple/decorative)
- + Fixed knotted frame
- + Knotted masking strip (simple/decorative)
- * door frames, masking strips and accessories details on pages 74-86

AVAILABLE DIMENSIONS

- + 70 (bathroom door)
- + 80 (others)

AVAILABLE TYPES OF FINISHING

Rough

ADDITIONAL OPTIONS

Lack

APPROVALS

The door complies with the current building standard -Technical Approval No. AT-15-6912/2016.



ETNA - pine



ETNA DOOR.PN.80P, ROUGH



ETNA DOOR.2S.80P, ROUGH

ETNA DOOR.6S.80P, ROUGH

PRODUCT SPECIFICATION





Frame and panel of the door made of glued Scandinavian pine.

STANDARD EQUIPMENT

- + Door with rebate
- + Glazed versions: 4 mm milky tempered glass
- + Hinges in silver color

DOOR STRUCTURE

- + Locks:
- full door: insert lock
- door 2 glasses: bathroom lock
- door 6 glasses: simple lock

FRAMES, MASKING STRIPS AND ACCESSORIES*

- + Adjustable knotted frame (simple/decorative)
- + Fixed knotted frame
- + Knotted masking strip (simple/decorative)
- + Wall-mounted, sliding, masking systems
- * door frames, masking strips and accessories details on pages 74-86

AVAILABLE DIMENSIONS

- + 70 (bathroom door)
- + 80 (others)

AVAILABLE TYPES OF FINISHING

Rough

ADDITIONAL OPTIONS

Lack

APPROVALS

The door complies with the current building standard -Technical Approval No. AT-15-6912/2016.





GENEWA - pine



GENEWA DOOR.PN.80P, ROUGH



GENEWA DOOR.2S.80P, ROUGH

GENEWA DOOR.6S.80P, ROUGH

PRODUCT SPECIFICATION

DOOR STRUCTURE

Frame and panel of the door made of glued Polish pine, veneered with natural pine veneer.

STANDARD EQUIPMENT

- + Door with rebate
- + Glazed versions: 4 mm milky tempered glass
- + Hinges in silver color
- + Locks:
- full door: insert lock
- door 2 glasses: bathroom lock
- door 6 glasses: simple lock

FRAMES, MASKING STRIPS AND ACCESSORIES*

- + Adjustable knotless frame
- + Fixed knotless frame
- **★** Knotless masking strip
- + Wall-mounted, sliding, masking systems
- * door frames, masking strips and accessories details on pages 74-86





AVAILABLE DIMENSIONS

60, 70, 80, 90

AVAILABLE TYPES OF FINISHING

Rough

ADDITIONAL OPTIONS

Lack

APPROVALS

The door complies with the current building standard -Technical Approval No. AT-15-6912/2016.





CLASSIC

NORMANDIA - pine



NORMANDIA DOOR.PN.80P, ROUGH




POSSIBLE FINISHING

OILING:











OLD TOWN:











PRODUCT SPECIFICATION

DOOR STRUCTURE

Frame and panel of the door made of glued Scandinavian pine.

STANDARD EQUIPMENT

- + Door with rebate
- Glazed versions: 4 mm milky tempered glass
- + Hinges in silver color
- + Locks:
- full door: insert lock
- door 4 glasses: bathroom lock
- door 6 glasses: simple lock

FRAMES, MASKING STRIPS AND ACCESSORIES*

- + Adjustable knotted frame (simple/decorative)
- + Fixed knotted frame
- + Knotted masking strip (simple/decorative)
- + Wall-mounted, sliding, masking systems
- * door frames, masking strips and accessories details on pages 74-86

APPROVALS

The door complies with the current building standard - Technical Approval No. AT-15-6912/2016.

-





AVAILABLE DIMENSIONS

60, 70, 80, 90, 100*

AVAILABLE TYPES OF FINISHING

- + Rough
- + Oiled
- + Old Town (old-looking)

ADDITIONAL OPTIONS*

- Preparation of the door for the sliding system (non-rebated door, without hinges and lock)
- + Ventilation undercut or ventilation sleeves (not applicable to sliding system doors)
- + Change of the lock
- * Additional options see pages 84-87 for details.





BERGEN - pine

CLASSIC



BERGEN DOOR.PN.80P, ROUGH



POSSIBLE FINISHING

OILING:











OLD TOWN:











PRODUCT SPECIFICATION

DOOR STRUCTURE

Frame and panel of the door made of glued Scandinavian pine.

STANDARD EQUIPMENT

- + Door with rebate
- Glazed versions: 4 mm milky tempered glass
- + Hinges in silver color
- + Locks:
- full door: insert lock
- door 2 glasses: bathroom lock
- door 4 glasses: simple lock

FRAMES, MASKING STRIPS AND ACCESSORIES*

- + Adjustable knotted frame (simple/decorative)
- + Fixed knotted frame
- + Knotted masking strip (simple/decorative)
- + Wall-mounted, sliding, masking systems
- $\mbox{*}$ door frames, masking strips and accessories details on pages 74-86

APPROVALS

The door complies with the current building standard - Technical Approval No. AT-15-6912/2016.

-





AVAILABLE DIMENSIONS

60, 70, 80, 90, 100*

AVAILABLE TYPES OF FINISHING

- + Rough
- + Oiled
- + Old Town (old-looking)

ADDITIONAL OPTIONS*

- Preparation of the door for the sliding system (non-rebated door, without hinges and lock)
- + Ventilation undercut or ventilation sleeves (not applicable to sliding system doors)
- + Change of the lock
- * Additional options see pages 84-87 for details.





WOODEN DOORS

CZAPLA - pine



KŘÍDLO CZAPLA.PN.80P, ROUGH



KŘÍDLO CZAPLA.4S.80P, ROUGH


KŘÍDLO CZAPLA.6S.80P, ROUGH

POSSIBLE FINISHING

OILING:











OLD TOWN:













PRODUCT SPECIFICATION

DOOR STRUCTURE

Frame and panel of the door made of glued Scandinavian pine.

STANDARD EQUIPMENT

- + Door with rebate
- Glazed versions: 4 mm milky tempered glass
- + Hinges in silver color
- + Locks:
- full door: insert lock
- door 4 glasses: bathroom lock
- door 6 glasses: simple lock

FRAMES, MASKING STRIPS AND ACCESSORIES*

- + Adjustable knotted frame (simple/decorative)
- + Fixed knotted frame
- + Knotted masking strip (simple/decorative)
- + Wall-mounted, sliding, masking systems
- * door frames, masking strips and accessories details on pages 74-86

APPROVALS

The door complies with the current building standard - Technical Approval No. AT-15-6912/2016.

AVAILABLE DIMENSIONS

60, 70, 80, 90, 100*

AVAILABLE TYPES OF FINISHING

- + Rough
- + Oiled
- + Old Town (old-looking)

ADDITIONAL OPTIONS*

- Preparation of the door for the sliding system (non-rebated door, without hinges and lock)
- + Ventilation undercut or ventilation sleeves (not applicable to sliding system doors)
- + Change of the lock
- * Additional options see pages 84-87 for details.





WOODEN DOORS

IŁAWA - pine





POSSIBLE FINISHING

OILING:







OLD TOWN:











PRODUCT SPECIFICATION

DOOR STRUCTURE

Frame and panel of the door made of glued Scandinavian pine.

STANDARD EQUIPMENT

- + Door with rebate
- + Glazed versions: 4 mm milky tempered glass
- + Hinges in silver color
- + Locks:
- full door: insert lock
- door 4 glasses: bathroom lock
- door 6 glasses: simple lock

FRAMES, MASKING STRIPS AND ACCESSORIES*

- + Adjustable knotted frame (simple/decorative)
- + Fixed knotted frame
- + Knotted masking strip (simple/decorative)
- + Wall-mounted, sliding, masking systems
- * door frames, masking strips and accessories details on pages 74-86

APPROVALS

The door complies with the current building standard -Technical Approval No. AT-15-6912/2016.

AVAILABLE DIMENSIONS

60, 70, 80, 90, 100*

AVAILABLE TYPES OF FINISHING

- + Rough
- + Oiled
- + Old Town (old-looking)

ADDITIONAL OPTIONS*

- + Preparation of the door for the sliding system (non-rebated door, without hinges and lock)
- + Ventilation undercut or ventilation sleeves (not applicable to sliding system doors)
- + Change of the lock
- * Additional options see pages 84-87 for details.







LIZBONA - pine





LIZBONA DOOR.1S.80P, ROUGH


LIZBONA DOOR.4S.80P, ROUGH

POSSIBLE FINISHING

OILING:











OLD TOWN:









WOODEN DOORS

PRODUCT SPECIFICATION

DOOR STRUCTURE

Frame and panel of the door made of glued Scandinavian pine.

STANDARD EQUIPMENT

- + Door with rebate
- + Glazed versions: 4 mm milky tempered glass
- + Hinges in silver color
- + Locks:
- full door: insert lock
- Door 1 glass: bathroom lock
- door 4 glasses: simple lock

FRAMES, MASKING STRIPS AND ACCESSORIES*

- + Adjustable knotted frame (simple/decorative)
- + Fixed knotted frame
- + Knotted masking strip (simple/decorative)
- + Wall-mounted, sliding, masking systems
- * door frames, masking strips and accessories details on pages 74-86

APPROVALS

The door complies with the current building standard -Technical Approval No. AT-15-6912/2016.

AVAILABLE DIMENSIONS

60, 70, 80, 90, 100*

AVAILABLE TYPES OF FINISHING

- + Rough
- + Oiled
- + Old Town (old-looking)

ADDITIONAL OPTIONS*

- + Preparation of the door for the sliding system (non-rebated door, without hinges and lock)
- + Ventilation undercut or ventilation sleeves (not applicable to sliding system doors)
- + Change of the lock
- * Additional options see pages 84-87 for details.







LONDYN - pine





LONDYN DOOR.4S.80P, ROUGH


LONDYN DOOR.6S.80P, ROUGH

POSSIBLE FINISHING

OILING:











OLD TOWN:











PRODUCT SPECIFICATION

DOOR STRUCTURE

Frame and panel of the door made of glued Scandinavian pine.

STANDARD EQUIPMENT

- + Door with rebate
- Glazed versions: 4 mm milky tempered glass
- + Hinges in silver color
- + Locks:
- full door: insert lock
- door 4 glasses: bathroom lock
- door 6 glasses: simple lock

FRAMES, MASKING STRIPS AND ACCESSORIES*

- + Adjustable knotted frame (simple/decorative)
- + Fixed knotted frame
- + Knotted masking strip (simple/decorative)
- + Wall-mounted, sliding, masking systems
- * door frames, masking strips and accessories details on pages 74-86

APPROVALS

The door complies with the current building standard - Technical Approval No. AT-15-6912/2016.

-





AVAILABLE DIMENSIONS

60, 70, 80, 90, 100*

AVAILABLE TYPES OF FINISHING

- + Rough
- + Oiled
- + Old Town (old-looking)

ADDITIONAL OPTIONS*

- + Preparation of the door for the sliding system (non-rebated door, without hinges and lock)
- + Ventilation undercut or ventilation sleeves (not applicable to sliding system doors)
- + Change of the lock
- * Additional options see pages 84-87 for details.







LUGANO - pine






POSSIBLE FINISHING

OILING:











OLD TOWN:











PRODUCT SPECIFICATION

DOOR STRUCTURE

Frame and panel of the door made of glued Scandinavian pine.

STANDARD EQUIPMENT

- + Door with rebate
- + Glazed versions: 4 mm milky tempered glass
- + Hinges in silver color
- + Locks:
- full door: insert lock
- Door 1 glass: bathroom lock
- door 6 glasses: simple lock

FRAMES, MASKING STRIPS AND ACCESSORIES*

- + Adjustable knotted frame (simple/decorative)
- + Fixed knotted frame
- + Knotted masking strip (simple/decorative)
- + Wall-mounted, sliding, masking systems
- * door frames, masking strips and accessories details on pages 74-86

APPROVALS

The door complies with the current building standard -Technical Approval No. AT-15-6912/2016.





AVAILABLE DIMENSIONS

60, 70, 80, 90, 100*

AVAILABLE TYPES OF FINISHING

- + Rough
- + Oiled
- + Old Town (old-looking)

ADDITIONAL OPTIONS*

- + Preparation of the door for the sliding system (non-rebated door, without hinges and lock)
- + Ventilation undercut or ventilation sleeves (not applicable to sliding system doors)
- + Change of the lock
- * Additional options see pages 84-87 for details.







VERONA - pine




VERONA DOOR .PN.80P, ROUGH




POSSIBLE FINISHING

OILING:











OLD TOWN:











PRODUCT SPECIFICATION

DOOR STRUCTURE

Frame and panel of the door made of glued Scandinavian pine.

STANDARD EQUIPMENT

- + Door with rebate
- Glazed versions: 4 mm milky tempered glass
- + Hinges in silver color
- + Locks:
- full door: insert lock
- Door 1 glass: bathroom lock
- door 8 glasses: simple lock

FRAMES, MASKING STRIPS AND ACCESSORIES*

- + Adjustable knotted frame (simple/decorative)
- + Fixed knotted frame
- + Knotted masking strip (simple/decorative)
- + Wall-mounted, sliding, masking systems
- * door frames, masking strips and accessories details on pages 74-86

APPROVALS

The door complies with the current building standard - Technical Approval No. AT-15-6912/2016.

|-





AVAILABLE DIMENSIONS

60, 70, 80, 90, 100*

AVAILABLE TYPES OF FINISHING

- + Rough
- + Oiled
- + Old Town (old-looking)

ADDITIONAL OPTIONS*

- + Preparation of the door for the sliding system (non-rebated door, without hinges and lock)
- + Ventilation undercut or ventilation sleeves (not applicable to sliding system doors)
- + Change of the lock
- * Additional options see pages 84-87 for details.





WOODEN DOORS

ISTRIA - pine





ISTRIA DOOR.1S.80P, ROUGH



PRODUCT SPECIFICATION





DOOR STRUCTURE

Frame and panel of the door made of glued Polish pine, veneered with natural pine veneer.

STANDARD EQUIPMENT

- + Door with rebate
- + Glazed versions: 4 mm milky tempered glass
- + Hinges in silver color
- + Locks:
- full door: insert lock
- křídlo 1, 2 skla: bathroom lock
- door 5 glasses: key lock

FRAMES, MASKING STRIPS AND ACCESSORIES*

- + Adjustable knotless frame
- + Fixed knotless frame
- + Knotless masking strip
- + Wall-mounted, sliding, masking systems
- * door frames, masking strips and accessories details on pages 74-86

APPROVALS

The door complies with the current building standard -Technical Approval No. AT-15-6912/2016.

AVAILABLE DIMENSIONS

60, 70, 80, 90, 100*

AVAILABLE TYPES OF FINISHING

Rough

ADDITIONAL OPTIONS*

- + Preparation of the door for the sliding system (non-rebated door, without hinges and lock)
- + Ventilation undercut or ventilation sleeves (not applicable to sliding system doors)
- + Change of the lock
- * Additional options see pages 84-87 for details.







MANHATTAN - pine



MANHATTAN DOOR.PN.80P, ROUGH



MANHATTAN DOOR.2S.80P, ROUGH

GH MANHATTAN DOOR.6S.80P, ROUG

PRODUCT SPECIFICATION

DOOR STRUCTURE

Frame and panel of the door made of glued Polish pine, veneered with natural pine veneer.

STANDARD EQUIPMENT

- + Door with rebate
- Glazed versions: 4 mm milky tempered glass
- + Hinges in silver color
- + Locks:
- full door: insert lock
- door 2 glasses: bathroom lock
- door 6 glasses: simple lock

FRAMES, MASKING STRIPS AND ACCESSORIES*

- + Adjustable knotless frame
- + Fixed knotless frame
- + Knotless masking strip
- + Wall-mounted, sliding, masking systems
- * door frames, masking strips and accessories details on pages 74-86

APPROVALS

The door complies with the current building standard - Technical Approval No. AT-15-6912/2016.

AVAILABLE DIMENSIONS

60, 70, 80, 90, 100*

AVAILABLE TYPES OF FINISHING

Rough

ADDITIONAL OPTIONS*

- + Preparation of the door for the sliding system (non-rebated door, without hinges and lock)
- + Ventilation undercut or ventilation sleeves (not applicable to sliding system doors)
- + Change of the lock
- * Additional options see pages 84-87 for details.





TRYPLET - pine



TRYPLET DOOR.PN.80P, ROUGH



PRODUCT SPECIFICATION

DOOR STRUCTURE

Frame and panel of the door made of glued Polish pine, veneered with natural pine

STANDARD EQUIPMENT

- + Door with rebate
- + Glazed versions: 4 mm milky tempered glass
- + Hinges in silver color
- + Locks:
- full door: insert lock
- door 4 glasses: bathroom lock
- Door 6 glasses: simple lock

FRAMES, MASKING STRIPS AND ACCESSORIES*

- + Adjustable knotless frame
- + Fixed knotless frame
- + Knotless masking strip
- + Wall-mounted, sliding, masking systems
- * door frames, masking strips and accessories details on pages 74-86

APPROVALS

The door complies with the current building standard - Technical Approval No. AT-15-6912/2016.

AVAILABLE DIMENSIONS

60, 70, 80, 90, 100*

AVAILABLE TYPES OF FINISHING

Rough

ADDITIONAL OPTIONS*

- + Preparation of the door for the sliding system (non-rebated door, without hinges and lock)
- + Ventilation undercut or ventilation sleeves (not applicable to sliding system doors)
- + Change of the lock
- * Additional options see pages 84-87 for details.





TURYN - pine



TURYN DOOR.PN.80P, ROUGH



PRODUCT SPECIFICATION

NODOCT SI ECITIC/(IIO)

DOOR STRUCTURE

Frame and panel of the door made of glued Polish pine, veneered with natural pine veneer.

STANDARD EQUIPMENT

- + Door with rebate
- + Glazed versions: 4 mm milky tempered glass
- + Hinges in silver color
- + Locks:
- full door: insert lock
- door 4 glasses: bathroom lock
- Door 6 glasses: simple lock

FRAMES, MASKING STRIPS AND ACCESSORIES*

- + Adjustable knotless frame
- + Fixed knotless frame
- + Knotless masking strip
- + Wall-mounted, sliding, masking systems
- * door frames, masking strips and accessories details on pages 74-86

APPROVALS

The door complies with the current building standard - Technical Approval No. AT-15-6912/2016.

AVAILABLE DIMENSIONS

60, 70, 80, 90, 100*


AVAILABLE TYPES OF FINISHING

Rough

ADDITIONAL OPTIONS*

- + Preparation of the door for the sliding system (non-rebated door, without hinges and lock)
- + Ventilation undercut or ventilation sleeves (not applicable to sliding system doors)
- + Change of the lock
- * Additional options see pages 84-87 for details.





WOODEN DOORS

MARBELLA - pine





MARBELLA DOOR.10S.80P, ROUGH

MARBELLA DOOR.8S.80P, ROUGH



MARBELLA DOOR.6S.80P, ROUGH

MARBELLA DOOR.4S.80P, ROUGH

PRODUCT SPECIFICATION

DOOR STRUCTURE

The frame of the door is made of glued Polish pine, panels made of MDF. All elements veneered with natural pine veneer.

STANDARD EQUIPMENT

- + Door with rebate
- + Glazed versions: 4 mm milky tempered glass
- + Hinges in silver color
- + Locks:
- full door: insert lock
- door 8 glasses: bathroom lock
- doors 4, 6, 10 glasses: key lock

FRAMES, MASKING STRIPS AND ACCESSORIES*

- + Adjustable knotless frame
- + Fixed knotless frame
- + Knotless masking strip
- + Wall-mounted, sliding, masking systems
- * door frames, masking strips and accessories details on pages 74-86

APPROVALS

The door complies with the current building standard -Technical Approval No. AT-15-6912/2016.

AVAILABLE DIMENSIONS

60, 70, 80, 90, 100*


AVAILABLE TYPES OF FINISHING

Rough

ADDITIONAL OPTIONS*

- + Preparation of the door for the sliding system (non-rebated door, without hinges and lock)
- + Ventilation undercut or ventilation sleeves (not applicable to sliding system doors)
- + Change of the lock
- * Additional options see pages 84-87 for details.







MALAGA DOOR.7S.80P, ROUGH

MALAGA DOOR.2S.80P, ROUGH

WOODEN DOORS

MALAGA - pine



MALAGA DOOR.PN.80P, ROUGH

PRODUCT SPECIFICATION

DOOR STRUCTURE

The frame of the door is made of glued Polish pine, panels made of MDF. All elements veneered with natural pine veneer.

STANDARD EQUIPMENT

- + Door with rebate
- Glazed versions: 4 mm milky tempered glass
- + Hinges in silver color
- + Locks:
- full door: insert lock
- door 2 glasses: bathroom lock
- door 7 glasses: key lock

FRAMES, MASKING STRIPS AND ACCESSORIES*

- + Adjustable knotless frame
- + Fixed knotless frame
- + Knotless masking strip
- * door frames, masking strips and accessories details on pages 74-86

APPROVALS

The door complies with the current building standard - Technical Approval No. AT-15-6912/2016.

AVAILABLE DIMENSIONS

60, 70, 80, 90

AVAILABLE TYPES OF FINISHING

Rough

ADDITIONAL OPTIONS

+ Change of the lock





MILANO - pine



MILANO DOOR.PN.80P, ROUGH



PRODUCT SPECIFICATION

DOOR STRUCTURE

The frame of the door is made of glued Polish pine, panels made of MDF. All elements veneered with natural pine veneer.

STANDARD EQUIPMENT

- + Door with rebate
- Glazed versions: 4 mm milky tempered glass
- + Hinges in silver color
- + Locks:
- full door: insert lock
- door 2 glasses: bathroom lock
- door 8 glasses: key lock

FRAMES, MASKING STRIPS AND ACCESSORIES*

- + Adjustable knotless frame
- + Fixed knotless frame
- + Knotless masking strip
- + Wall-mounted, sliding, masking systems
- * door frames, masking strips and accessories details on pages 74-86

APPROVALS

The door complies with the current building standard - Technical Approval No. AT-15-6912/2016.

AVAILABLE DIMENSIONS

60, 70, 80, 90, 100*

AVAILABLE TYPES OF FINISHING

Rough

ADDITIONAL OPTIONS*

- + Preparation of the door for the sliding system (non-rebated door, without hinges and lock)
- + Ventilation undercut or ventilation sleeves (not applicable to sliding system doors)
- + Change of the lock
- * Additional options see pages 84-87 for details.





NEFRYT - pine



NEFRYT DOOR.PN.80P, ROUGH



DOOR STRUCTURE

The frame of the door is made of glued Polish pine, panels made of MDF. All elements veneered with natural pine veneer.

STANDARD EQUIPMENT

- + Door with rebate
- + Glazed versions: 4 mm milky tempered glass
- + Hinges in silver color
- + Locks:
- full door: insert lock
- Door 1 glass: bathroom lock
- door 4 glasses: key lock

FRAMES, MASKING STRIPS AND ACCESSORIES*

- + Adjustable knotless frame
- + Fixed knotless frame
- + Knotless masking strip
- + Wall-mounted, sliding, masking systems
- * door frames, masking strips and accessories details on pages 74-86

APPROVALS

The door complies with the current building standard - Technical Approval No. AT-15-6912/2016.

PRODUCT SPECIFICATION







AVAILABLE DIMENSIONS

60, 70, 80, 90, 100*

AVAILABLE TYPES OF FINISHING

Rough

ADDITIONAL OPTIONS*

- + Preparation of the door for the sliding system (non-rebated door, without hinges and lock)
- + Ventilation undercut or ventilation sleeves (not applicable to sliding system doors)
- + Change of the lock
- * Additional options see pages 84-87 for details.





ROMA DOOR.7S.80P, ROUGH

ROMA DOOR.2S.80P, ROUGH

WOODEN DOORS

ROMA - pine



ROMA DOOR.PN.80P, ROUGH

PRODUCT SPECIFICATION

DOOR STRUCTURE

The frame of the door is made of glued Polish pine, panels made of MDF. All elements veneered with natural pine veneer.

STANDARD EQUIPMENT

- + Door with rebate
- Glazed versions: 4 mm milky tempered glass
- + Hinges in silver color
- + Locks:
- full door: insert lock
- door 2 glasses: bathroom lock
- door 7 glasses: key lock

FRAMES, MASKING STRIPS AND ACCESSORIES*

- + Adjustable knotless frame
- + Fixed knotless frame
- + Knotless masking strip
- + Wall-mounted, sliding, masking systems
- * door frames, masking strips and accessories details on pages 74-86 $\,$

APPROVALS

The door complies with the current building standard - Technical Approval No. AT-15-6912/2016.

AVAILABLE DIMENSIONS

60, 70, 80, 90, 100*


AVAILABLE TYPES OF FINISHING

Rough

ADDITIONAL OPTIONS*

- + Preparation of the door for the sliding system (non-rebated door, without hinges and lock)
- + Ventilation undercut or ventilation sleeves (not applicable to sliding system doors)
- + Change of the lock
- $\mbox{*}$ Additional options see pages 84-87 for details.





WOODEN DOORS

TOSSA - pine



TOSSA DOOR.PN.80P, ROUGH



TOSSA DOOR.1S.80P, ROUGH

TOSSA DOOR.2S.80P, ROUGH



TOSSA DOOR.3S.80P, ROUGH

TOSSA DOOR.4S.80P, ROUGH



TOSSA DOOR.5S.80P, ROUGH

PRODUCT SPECIFICATION

DOOR STRUCTURE

The frame of the door is made of glued Polish pine, panels made of MDF. All elements veneered with natural pine veneer.

STANDARD EQUIPMENT

- + Door with rebate
- Glazed versions: 4 mm milky tempered glass
- + Hinges in silver color
- + Locks:
- full door: insert lock
- doors 1, 2 glasses: bathroom lock
- doors 3, 4, 5 glasses: key lock

FRAMES, MASKING STRIPS AND ACCESSORIES*

- + Adjustable knotless frame
- + Fixed knotless frame
- + Knotless masking strip
- + Wall-mounted, sliding, masking systems
- * door frames, masking strips and accessories details on pages 74-86

APPROVALS

The door complies with the current building standard - Technical Approval No. AT-15-6912/2016.

AVAILABLE DIMENSIONS

60, 70, 80, 90, 100*

AVAILABLE TYPES OF FINISHING

Rough

ADDITIONAL OPTIONS*

- + Preparation of the door for the sliding system (non-rebated door, without hinges and lock)
- + Ventilation undercut or ventilation sleeves (not applicable to sliding system doors)
- + Change of the lock
- * Additional options see pages 84-87 for details.





LOFT I - pine



POSSIBLE FINISHING

OILING:











OLD TOWN:













OLD TOWN + STRUCTURING:













WOODEN DOORS

PRODUCT SPECIFICATION

DOOR STRUCTURE

Frame and panel of the door made of glued Scandinavian pine.

STANDARD EQUIPMENT

Non-rebated door without hinges and locks

FRAMES, MASKING STRIPS AND ACCESSORIES*

- + Sliding systems and accessories dedicated to the LOFT collection**
- + Adjustable knotted frame (simple/decorative)
- + Fixed knotted frame
- + Knotted masking strip (simple/decorative)
- + Wall-mounted, sliding, masking systems
- * door frames, masking strips and accessories details on pages 74-86
- ** sliding systems and accessories dedicated to the LOFT collection see pages 64-71 for details.





AVAILABLE DIMENSIONS

60, 70, 80, 90

AVAILABLE TYPES OF FINISHING


- + Rough
- + Oiled
- + Old Town (old-looking)
- + Old Town structured (old-looking structured)

ADDITIONAL OPTIONS*

Made as a rebated with a lock and hinges

APPROVALS

The door complies with the current building standard -Technical Approval No. AT-15-6912/2016.



WOODEN DOORS





LOFT II - pine



LOFT II.PN.80L

POSSIBLE FINISHING

OILING:











OLD TOWN:









OLD TOWN + STRUCTURING:













PRODUCT SPECIFICATION

DOOR STRUCTURE

Frame and panel of the door made of glued Scandinavian pine.

STANDARD EQUIPMENT

Non-rebated door without hinges and locks

FRAMES, MASKING STRIPS AND ACCESSORIES*

- + Sliding systems and accessories dedicated to the LOFT collection**
- + Adjustable knotted frame (simple/decorative)
- + Fixed knotted frame
- + Knotted masking strip (simple/decorative)
- + Wall-mounted, sliding, masking systems
- * door frames, masking strips and accessories details on pages 74-86
- ** sliding systems and accessories dedicated to the LOFT collection see pages 64-71 for details.

AVAILABLE DIMENSIONS

60, 70, 80, 90

AVAILABLE TYPES OF FINISHING

- + Rough
- + Oiled
- + Old Town (old-looking)
- + Old Town structured (old-looking structured)

ADDITIONAL OPTIONS*

Made as a rebated with a lock and hinges

APPROVALS

The door complies with the current building standard -Technical Approval No. AT-15-6912/2016.



LOFT X - pine

WOODEN DOORS

WOODEN DOORS

PRODUCT SPECIFICATION

DOOR STRUCTURE

Frame and panel of the door made of glued Scandinavian pine.

STANDARD EQUIPMENT

Non-rebated door without hinges and locks

FRAMES, MASKING STRIPS AND ACCESSORIES*

- + Sliding systems and accessories dedicated to the LOFT collection**
- + Adjustable knotted frame (simple/decorative)
- + Fixed knotted frame
- + Knotted masking strip (simple/decorative)
- + Wall-mounted, sliding, masking systems
- * door frames, masking strips and accessories details on pages 74-86
- ** sliding systems and accessories dedicated to the LOFT collection see pages 64-71 for details.



AVAILABLE DIMENSIONS

60, 70, 80, 90

AVAILABLE TYPES OF FINISHING

- + Rough
- + Oiled
- + Old Town (old-looking)
- + Old Town structured (old-looking structured)

ADDITIONAL OPTIONS*

Made as a rebated with a lock and hinges

APPROVALS

The door complies with the current building standard -Technical Approval No. AT-15-6912/2016.

POSSIBLE FINISHING

OILING:











OLD TOWN:













OLD TOWN + STRUCTURING:































LOFT Z - pine



LOFT Z.PN.80L

POSSIBLE FINISHING

OILING:











OLD TOWN:













OLD TOWN + STRUCTURING:









WOODEN DOORS

PRODUCT SPECIFICATION

DOOR STRUCTURE

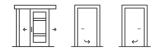
Frame and panel of the door made of glued Scandinavian pine.

STANDARD EQUIPMENT

Non-rebated door without hinges and locks

FRAMES, MASKING STRIPS AND ACCESSORIES*

- + Sliding systems and accessories dedicated to the LOFT collection**
- + Adjustable knotted frame (simple/decorative)
- + Fixed knotted frame
- + Knotted masking strip (simple/decorative)
- + Wall-mounted, sliding, masking systems
- * door frames, masking strips and accessories details on pages 74-86
- ** sliding systems and accessories dedicated to the LOFT collection see pages 64-71 for details.



AVAILABLE DIMENSIONS

60, 70, 80, 90

AVAILABLE TYPES OF FINISHING

- + Rough
- + Oiled
- + Old Town (old-looking)
- + Old Town structured (old-looking structured)

ADDITIONAL OPTIONS*

Made as a rebated with a lock and hinges

APPROVALS

The door complies with the current building standard -Technical Approval No. AT-15-6912/2016.



WOODEN DOORS

•

LOFT XI - pine



POSSIBLE FINISHING

OILING:









OLD TOWN:













OLD TOWN + STRUCTURING:













PRODUCT SPECIFICATION

DOOR STRUCTURE

Frame and panel of the door made of glued Scandinavian pine.

STANDARD EQUIPMENT

Non-rebated door without hinges and locks

FRAMES, MASKING STRIPS AND ACCESSORIES*

- + Sliding systems and accessories dedicated to the LOFT collection**
- + Adjustable knotted frame (simple/decorative)
- + Fixed knotted frame
- + Knotted masking strip (simple/decorative)
- + Wall-mounted, sliding, masking systems
- $\mbox{\ensuremath{^{\star}}}$ door frames, masking strips and accessories details on pages 74-86
- ** sliding systems and accessories dedicated to the LOFT collection see pages 64-71 for details.

AVAILABLE DIMENSIONS

60, 70, 80, 90

AVAILABLE TYPES OF FINISHING

- + Rough
- + Oiled
- + Old Town (old-looking)
- + Old Town structured (old-looking structured)

ADDITIONAL OPTIONS*

Made as a rebated with a lock and hinges

APPROVALS

The door complies with the current building standard - Technical Approval No. AT-15-6912/2016.



WOODEN DOORS

R

LOFT XX - pine



LOFT XX.PN.80L

POSSIBLE FINISHING

OILING:











OLD TOWN:













OLD TOWN + STRUCTURING:











PRODUCT SPECIFICATION

DOOR STRUCTURE

Frame and panel of the door made of glued Scandinavian pine.

STANDARD EQUIPMENT

Non-rebated door without hinges and locks

FRAMES, MASKING STRIPS AND ACCESSORIES*

- + Sliding systems and accessories dedicated to the LOFT collection**
- + Adjustable knotted frame (simple/decorative)
- + Fixed knotted frame
- + Knotted masking strip (simple/decorative)
- + Wall-mounted, sliding, masking systems
- $\mbox{*}$ door frames, masking strips and accessories details on pages 74-86
- ** sliding systems and accessories dedicated to the LOFT collection see pages 64-71 for details.

←





AVAILABLE DIMENSIONS

60, 70, 80, 90

AVAILABLE TYPES OF FINISHING

- + Rough
- + Oiled
- + Old Town (old-looking)
- + Old Town structured (old-looking structured)

ADDITIONAL OPTIONS*

Made as a rebated with a lock and hinges

APPROVALS

The door complies with the current building standard - Technical Approval No. AT-15-6912/2016.



WOODEN DOORS

LOFT OX - pine



LOFT OX.1S.80L

POSSIBLE FINISHING

OILING:









OLD TOWN:













OLD TOWN + STRUCTURING:











PRODUCT SPECIFICATION

DOOR STRUCTURE

Frame and panel of the door made of glued Scandinavian pine.

STANDARD EQUIPMENT

- + Non-rebated door without hinges and locks
- + 4 mm milk glass, tempered

AVAILABLE TYPES OF FINISHING

- + Rough
- + Oiled
- + Old Town (old-looking)
- + Old Town structured (old-looking structured)

ADDITIONAL OPTIONS*

Made as a rebated with a lock and hinges

AVAILABLE DIMENSIONS

60, 70, 80, 90

APPROVALS

The door complies with the current building standard - Technical Approval No. AT-15-6912/2016.

FRAMES, MASKING STRIPS AND ACCESSORIES*

- Sliding systems and accessories dedicated to the LOFT collection**
- + Adjustable knotted frame (simple/decorative)
- + Fixed knotted frame
- + Knotted masking strip (simple/decorative)
- + Wall-mounted, sliding, masking systems
- * door frames, masking strips and accessories details on pages 74-86

** sliding systems and accessories dedicated to the LOFT collection - see pages 64-71 for details.





SLIDING SYSTEM - REA



COMPOSITION OF THE KIT



GUIDEWIRE



x2

x5



BUSH





STOPWATCH



ANTI-GLARE SYSTEM



PRODUCT DESCRIPTION


Sliding system adapted to the LOFT collection. Inspired by loft style arrangements, it underlines the fashionable character of the interior, while guaranteeing the comfort of use and quiet and smooth movement.

PRODUCT FEATURES

- + door leaf weight up to 100kg
- + door thickness 35-45 mm
- + length of the guide 2000 mm
- + coating colour black matt
- + easy assembly
- + quiet and smooth movement
- + 25-year guarantee

DIMENSIONS







SLIDING SYSTEM - LUNA



COMPOSITION OF THE KIT





GUIDEWIRE

TROLLEY

x5





BUSH

x2

x2

STOPWATCH

ANTI-GLARE SYSTEM



PRODUCT DESCRIPTION

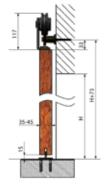
Sliding system adapted to the LOFT collection. Inspired by loft style arrangements, it underlines the fashionable character of the interior, while guaranteeing the comfort of use and quiet and smooth movement.

PRODUCT FEATURES

- + door leaf weight up to 100kg
- + door thickness 35-45 mm
- + length of the guide 2000 mm
- + coating colour black matt
- + easy assembly
- + quiet and smooth movement
- + 25-year guarantee

DIMENSIONS







SLIDING SYSTEM - IZYDA



COMPOSITION OF THE KIT



GUIDEWIRE





BUSH

x5



x2

STOPWATCH



GUIDE

PRODUCT DESCRIPTION

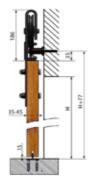
Sliding system adapted to the LOFT collection. Inspired by loft style arrangements, it underlines the fashionable character of the interior, while guaranteeing the comfort of use and quiet and smooth movement.

PRODUCT FEATURES

- + door leaf weight up to 100kg
- + door thickness 35-45 mm
- + length of the guide 2000 mm
- + coating colour black matt
- + easy assembly
- + quiet and smooth movement
- + 25-year guarantee

DIMENSIONS







SLIDING SYSTEM - TEMIDA



COMPOSITION OF THE KIT





x5



SET OF FIXINGS

x2



ANTI-GLARE SYSTEM



PRODUCT DESCRIPTION

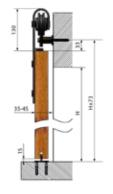
Sliding system adapted to the LOFT collection. Inspired by loft style arrangements, it underlines the fashionable character of the interior, while guaranteeing the comfort of use and quiet and smooth movement.

PRODUCT FEATURES

- + door leaf weight up to 100kg
- + door thickness 35-45 mm
- + length of the guide 2000 mm
- + coating colour black matt
- + easy assembly
- + quiet and smooth movement
- + 25-year guarantee

DIMENSIONS







ADDITIONAL ACCESSORIES

FOR A SLIDING SYSTEM



DECORATIVE CORNER

An ornate, steel corner inspired by loft style arrangements underlines the designer character of the doors from the LOFT collection. Decorative corner is dedicated to the sliding system LUNA.

RECESSED HAND-RAIL

Recessed handle that can be mounted on both sides of the door for comfortable opening of the door.

DECORATIVE RIVET

Decorative rivet, made of steel is a stylish finish of the LOFT collection wings emphasizing the industrial character of the interior.

OTHER LOFT HAND-RAILS



LOFT HAND-RAIL

Stylish, yet comfortable handle inspired by the latest trends in interior design.



HAND-RAIL 2 PCS

A set of minimalistic, fitted to the aesthetics of the collection of handles for both sides mounting.



ROUND HAND-RAIL STEEL

Round hand-rail made of polished steel.



ROUND HAND-RAIL SATIN

Round handrail in satin.





ADDITIONAL ACCESSORIES

FOR A SLIDING SYSTEM



WALL BRACKET FOR THE SECOND GUIDE

Inspired by a modern loft style, the wall bracket for the second guide allows the installation of a double system.



DESIGN LINE CLOSING MECHANISM


The set ensures smooth closing and stopping of the door thanks to a hidden closing mechanism.



LOWER GUIDE MOUNTED TO THE WALL

Bottom guide covered with a mechanical damage resistant coating. Its installation does not require drilling holes in the floor.





INDEX	Product name
Z36121	DESIGN LINE closing mechanism set 2 pcs
Z36127	Wall bracket for the double DESIGN LINE system (REA, LUNA, TEMIDA), 1 pcs
Z36129	Metal bottom guide for sliding doors, side mounting, black matt, 1 pcs.
Z36132	Loft hand-rail 32x228 mm, black matt, 1 pcs.
Z36141	Recessed metal door handle, 53x203 mm, black matt, 1 pcs.
Z36142	Handrail 32x356 mm, matt black, 2 pcs.
Z36143	O58 satin round hand-rail, 1 pcs.
Z36144	Round polished steel hand-rail O58, 1 pcs.
Z36146	Metal decorative rivet, square 40x40 mm, black matt, 1 pcs.
Z36147	Decorative metal corner 75x75x25 mm, black matt, 1 pcs.







FIXED KNOTTED FRAME

FITS TO COLLECTION

DIY

CLASSIC

LOFT

PRODUCT DESCRIPTION

Fixed knotted frame made of pine wood. The set includes a gasket, two hinges and a catch plate.

TECHNICAL PARAMETERS

Dimension of the door frame: 90x40 mm

Available widths: **60, 70, 80, 90, 100***

* Additional options - see page 78.

FIXED KNOTLESS FRAME



FITS TO COLLECTION

FOG

PREMIUM

DIY

PRODUCT DESCRIPTION

Fixed knotless frame made of pine wood. The set includes a gasket, two hinges and a catch plate.

TECHNICAL PARAMETERS

Dimension of the door frame: 90x40 mm

Available widths: **60, 70, 80, 90, 100***

* Additional options - see page 78.



HINGE

CATCH PLATE

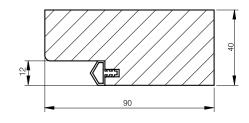
CROSS-SECTION DRAWING







CROSS-SECTION DRAWING



72





ADJUSTABLE KNOTTED FRAME

FITS TO COLLECTION

DIY

CLASSIC

LOFT

PRODUCT DESCRIPTION

Adjustable knotted frame made of pine wood. The set includes a gasket, two adjustable hinges and a catch plate.

TECHNICAL PARAMETERS

Available widths: 60, 70, 80, 90, 100*

Adjustment range:: from 60 mm to 420 mm, every 20 mm

* Additional options - see page 78.

SECTION



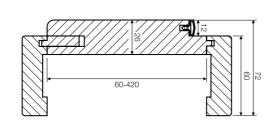
GASKET

ADJUSTABLE HINGE



CATCH PLATE

CROSS-SECTION DRAWING



ADJUSTABLE KNOTLESS FRAME

FITS TO COLLECTION PREMIUM FOG

PRODUCT DESCRIPTION

Adjustable frame made of pine wood. The set includes a gasket, two adjustable hinges and a catch plate.

DIY

TECHNICAL PARAMETERS

Available widths: **60, 70, 80, 90, 100***

Adjustment range: : from 75 mm to 405 mm, every 15 mm

* Additional options - see page 78.

SECTION

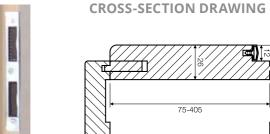




GASKET

ADJUSTABLE HINGE

CATCH PLATE



74





ADJUSTABLE KNOTTED DECORATIVE FRAME

FITS TO COLLECTION

DIY

CLASSIC

LOFT

PRODUCT DESCRIPTION

Adjustable knotted frame with decorative profile made of pine wood. The set includes a gasket, two adjustable hinges and a catch plate.

TECHNICAL PARAMETERS

Available widths: **60, 70, 80, 90, 100***

Adjustment range: : from 60 mm to 420 mm, every 20 mm

* Additional options - see page 78.

SECTION



GASKET

76

ADJUSTABLE HINGE



CATCH PLATE

STRIPS AND QUARTER ROUNDS

Masking strips and quarter rounds are a perfect complement to the interior door arrangement. Each set contains 3 elements: 2 strips 2100 mm; 1 strip 1000 mm.

SIMPLE KNOTTED MASKING STRIP



DECORATIVE KNOTTED MASKING STRIP



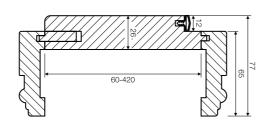
KNOTLESS MASKING STRIP



QUARTER ROUNDS



CROSS-SECTION DRAWING



Colours available - see page 76



POSSIBLE FINISHING

For fixed knotted frame, adjustable knotted frame, adjustable decorative knotted frame.

OILING:













OLD TOWN:















FRAME WIDTH RANGE [mm]

For adjustable knotted frame, adjustable decorative knotted frame

OSU/R/60-80
OSU/R/80-100
OSU/R/100-120
OSU/R/120-140
OSU/R/140-160
OSU/R/160-180
OSU/R/180-200
OSU/R/200-220
OSU/R/220-240
OSU/R/240-260
OSU/R/260-280
OSU/R/280-300
OSU/R/300-320
OSU/R/320-340
OSU/R/340-360
OSU/R/360-380
OSU/R/380-400
OSU/R/400-420

OBU/R/75-90/
OBU/R/90-105/
OBU/R/105-120/
OBU/R/120-135/
OBU/R/135-150/
OBU/R/150-165/
OBU/R/165-180/
OBU/R/180-195/
OBU/R/195-210/
OBU/R/210-225/
OBU/R/225-240/
OBU/R/240-255/
OBU/R/255-270/
OBU/R/270-285/
OBU/R/285-300/
OBU/R/300-315/
OBU/R/315-330/
OBU/R/330-345/
OBU/R/345-360/
OBU/R/360-375/
OBU/R/375-390/
OBU/R/390-405/







WALL-MOUNTED SYSTEM - RADEX



ADDITIONAL ELEMENTS





COVET

GUARD TIMBER



BRASS

HAND-RAIL







PATINE HAND-RAIL

FITS TO COLLECTION

DIY

CLASSIC

LOFT

FOG

PREMIUM

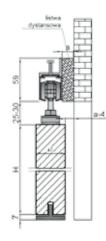
PRODUCT DESCRIPTION

The sliding system is dedicated to the door models of our production, marked with the sliding door symbol. It is ideal for rooms where space plays a key role. It allows the implementation of arrangements taking into account the limitations in the possibility of mounting standard doors. It is a convenient solution in everyday use, but it allows for a unique composition of interior design.

PRODUCT FEATURES

- + door leaf weight up to 80 kg
- + door thickness 40 mm
- + length of the guide 1500, 1800, 2000 mm
- + easy assembly
- + quiet and smooth movement
- + door stoppers in the set

TECHNICAL DRAWING







UNDERCUTS, VENTILATION TUBES AND LOCKS

WITHOUT UNDERCUT



PLASTIC TUBES







INLET LOCK (ZW)

KEY LOCK (ZK)

BATHROOM LOCK (ZWC)

SIMPLE LOCK (ZO)





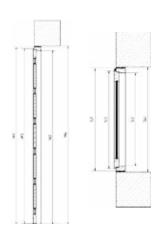




DIMENSIONS OF WOODEN DOORS

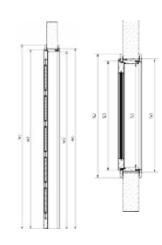
Rebate door (right and left), fixed door frame

	Door dimensions (mm)							Required dimensions	
Door types	Total height of the door frame	Total width of the door frame	The width of the door clearance	Height of the transition	Height	Width	Thickness	of door mounting openings (mm)	
	W1	S2	S1	W2	W3	S3	G	Wo	So
60	2051	682	602	2011	2025	644	40	2061	702
70	2051	782	702	2011	2025	744	40	2061	802
80	2051	882	802	2011	2025	844	40	2061	902
90	2051	982	902	2011	2025	944	40	2061	1002
100	2051	1082	1002	2011	2025	1044	40	2061	1102




Rebate door (right and left), adjustable door frame

	Door dimensions (mm)							Required	
Door types	Total height of the door frame	Total width of the door frame	The width of the door clearance	Height of the transition	Height	Width	Thickness	of mou	ensions door unting ngs (mm)
	W1	S2	S1	W2	W3	S3	G	Wo	So
60	2083	746	602	2011	2025	644	40	2047	674
70	2083	846	702	2011	2025	744	40	2047	774
80	2083	946	802	2011	2025	844	40	2047	874
90	2083	1046	902	2011	2025	944	40	2047	974
100	2083	1146	1002	2011	2025	1044	40	2047	1074



Sliding door, no door frames

	Door dimensions (mm)								
Door types					Height	Width	Thickness		
	W1	S2	S1	W2	W3	S3	G	Wo	So
60					2025	644	40		
70					2025	744	40		
80					2025	844	40		
90					2025	944	40		
100					2025	1044	40		



84